Menstrual migraine – Diagnosis and management

Anna Sundholm MD, PhD ME Neurologi, Karolinska University Hospital





AJO-DK-NP-00061

Disclosures

Receives financial compensation through Karolinska for

 presentations in courses and seminars sponsored by pharmaceutical industry and advisory board (Abbvie/Allergan, Lilly, Lundbeck, Novartis, Pfizer, Teva)

Financial compensation for work done for Internetmedicin

PI for clinical trials for Lundbeck

Unfinanced work as board member of the Swedish Headache Society



Prevalence Menstrual Migraine (MM)

- 4-8% of all women have menstrual migraine:
- Pure menstrual migraine: 1 %
- Menstrual related migraine: 6-7 %

In women with migraine disorder: 22 % have MM

Vetvik, K et al. Prevalence of menstrual migraine: A population-based study. *Cephalalgia.* 2014

Global prevalence of migraine

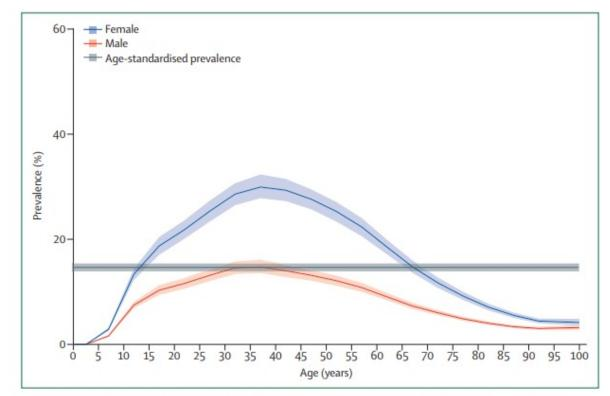


Figure 1: The global age-standardised prevalence and the global prevalence of migraine by age and sex Reproduced from the GBD 2016 Headache Collaborators' systematic analysis for the Global Burden of Disease Study 2016.¹¹ Global age-standardised prevalence is 14·4% (95% Cl 13·8–15·0).

Ashina et al. Migraine: epidemiology and systems of care. Lancet. 2021



Definitions used for menstrual migraine

Pure Menstrual Migraine

- Attacks fulfill criteria for migraine with or without aura
- Occur only on days –2 to +3 of menstruation in at least 2 out of 3 menstrual cycles and at no other times of the cycle.

Menstrually Related Migraine

- Attacks fulfill criteria for migraine with or without aura
- Occur on days –2 to +3 of menstruation in at least 2 out of 3 menstrual cycles, *and additionally at other times of the cycle*.

Adapted from the International Classification of Headache Disorders, 3rd edition - Appendix

MM - characteristics

MM attacks are mostly without aura

• even in women who have attacks with aura at other times of the cycle.

The MM attacks compared with other attacks in the cycle are:

- more severe and disabling
- last longer
- are less responsive to symptomatic medication

Association between MM and dysmenorrhea

Migraine frequency and severity often increase during perimenopause – particularly in women with MM

MacGregor, A. Menstrual migraine. Current Opinion in Neurology 2008. MacGregor EA. Menstrual and perimenopausal migraine: A narrative review. Maturitas. 2020



Diagnosing MM

- A diagnosis fulfilling the diagnostic criteria for migraine with or without aura
- Diagnosis should be restricted to women in whom there is a greater than chance association between migraine and menstruation
- A prospective headache diary also recording menstrual periods
 - > To confirm diagnosis
 - > Harder to confirm in patients with very frequent migraine
 - statistical association between migraine and menstruation has been shown also in this patient group

Barra et al. J. Headache Pain 2019

Huvudvärksdagbok								Namn:										År:													
	Dag	Dag	Dag	Dag	Dag	Dag	Dag	Dag	Dag	Dag	Dag	Dag	Dag	Dag	Dag	Dag	Dag	Dag	Dag	Dag	Dag	Dag	Dag	Dag							
	1	2	3	4	5	6	7	8	9	10	11	12	13	14	15	16	17	18	19	20	21	22	23	24	25	26	27	28	29	30	31
Januari																															
Februari																															
Mars																															
April																															
Maj																															
Juni																															
Juli																															
Augusti															2	2*	3	3	2	2											
September	3	1														1	3*	3	3	2	2							3	1		
Oktober												3	3	3	2																
November																															
December																															

_

Markera de dagar du har huvudvärk. Ange svårighetsgrad: 1 = lätt (hämmar ej aktivitet), 2= medelsvår (hämmar men hindrar ej aktivitet), 3=svår (hindrar aktivitet).

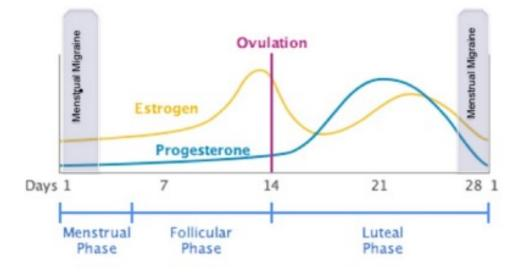
Mediciner:

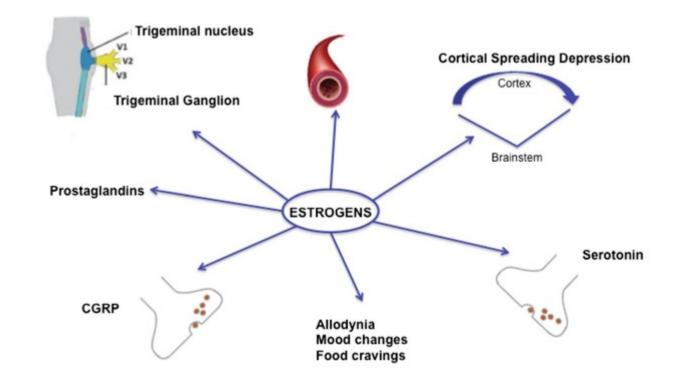
Ange vilka läkemedel du tar i listan nedan. Skriv sedan bokstaven i din dagbok.

Α.	С.	E.	
В.	D.	F.	

* First day of bleeding

Estrogen influences on menstrual migraine





Cupini, L.M et al. Menstrual migraine: what it is and does it matter?. *J Neurol* **268**, 2355–2363 (2021)

MM – when during the menstrual cycle?

- migraine is significantly more likely to occur in association with falling estrogen in the late luteal/early follicular phase of the menstrual cycle
- supports the hypothesis of estrogen "withdrawal" triggering migraine

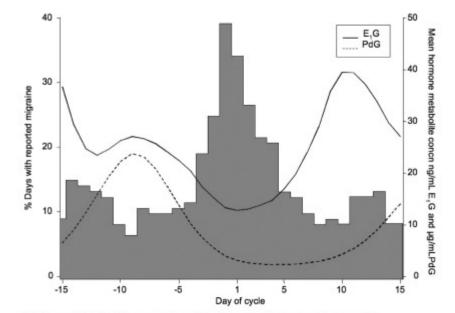


Figure 2. Incidence of migraine, urinary estrone-3glucuronide (E_1G) and pregnanediol-3-glucuronide (PdG) levels on each day of the menstrual cycle in 120 cycles from 38 women.

Incidence of migraine relative to menstrual cycle phases of rising and falling estrogen

A. MacGregor et al. Neurology 2006, 67 (12) 2154-2158



Other differences reported in menstrual migraine compared with control groups

- changes in aldosterone levels
- intracellular magnesium
- platelet homeostasis
- prostaglandin release
- withdrawal of oestrogen and progesterone -> the endometrium breaks down and prostaglandins are released



Different methods of treatment for menstrual migraine - Medications that can be used

Acute therapies

11

Triptans: Sumatriptan Rizatriptan Zolmitriptan Frovatriptan Almotriptan Eletriptan Naratriptan Sumatriptan-naproxen <u>NSAIDs:</u> Naproxen Mefenamic acid

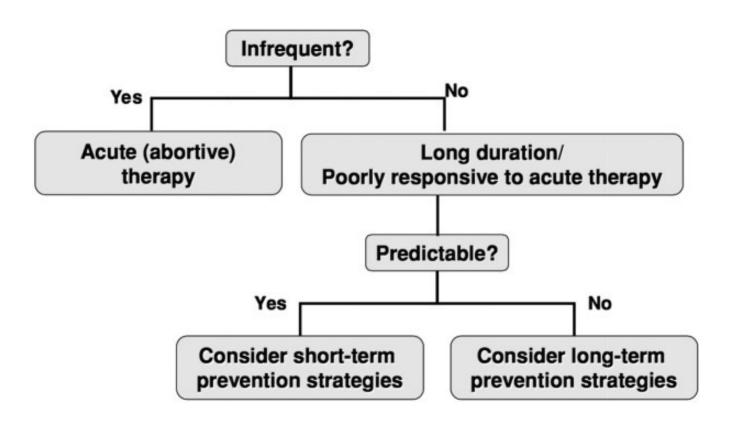
Long-term prevention

Mini-prophylaxis

Triptans: Frovatripan (level A)* Zolmitriptan (level B)* Naratriptan (level B)* Eletriptan Sumatriptan NSAIDs: Naproxen Mefenamic acid Nabumetone Hormonal therapy: Higher doses of estrogen such as 100-ug patch or 1.5-mg gel are often required. Nutraceuticals: Magnesium Medical devices: Non-invasive vagal nerve stimulation Standard medications used for migraine prevention* Hormonal therapy: Continuous hormonal therapy either via continuous oral contraceptive pill without a break for menses or extended-cycle dosing of a transvaginal ring contraceptive. Gonadotropin-releasing hormone (GNRH) analogues

Ansari, T. *et al.* Management of Menstrual Migraine. *Curr Neurol Neurosci Rep* (2020).

Menstrual migraine – treatment



Maasumi K et al. Menstrual Migraine and Treatment Options: Review. *Headache*. 2017

Consider:

- Regularity of menstruation?
- Migraine with or without aura – vascular risk factors?
- Presence or absence of menstrual disorder?
 Depression? Sleep disturbances?
- Need for contraception?
- MM + frequent attacks in between?
- Personal preference?



Summary: Menstrual migraine - treatment

1.) Acute treatments in MM: **Triptans**

Table 2.—Comparison of Effectiveness of Various Triptans Using Statistically Significant Results From Studies Discussed Above

	2 hour pain relief	2 hour pain free	Sustained pain relief 2 to 24 hours	Sustained pain free 2 to -24 hours
Sumatriptan 100 mg		61%	31%	
Rizatriptan Naratriptan	33-73% 43%	63%	63% 42%	32%
Zolmitriptan Almotriptan		28-48% 48%	36%	

Only statistically significant results are reported in the table.

<u>ش</u> (پ)

Maasumi K et al. Menstrual Migraine and Treatment Options: Review. *Headache*. 2017

Summary: Menstrual migraine - treatment

2.) Short term prophylactic treatments around time for menstruation – start 2 days before bleeding starts

Naproxen 500mg x 2 (total 7 days)

Triptans

Frovatriptan 5 mg x 2 – day -2 then 2,5mg x 2 for another 5 days

Zolmitriptan 2,5mg x 3 (total 7 days)

Naratriptan 1x2 (total 5-6 days)

(Estraderm patch days before menses up to 3 days after start of menses) **(Magnesium** – 360 mg daily from day 15 to day 30)

> Maasumi K et al. Menstrual Migraine and Treatment Options: Review. *Headache*. 2017 Review Burch R. Headache 2020;60:200-216 Riktlinjer Svenska Huvudvärkssällskapet www.huvudvarkssallskapet.se

Summary: Menstrual migraine - treatment

3.) Prophylactic treatment:

Pure menstrual migraine:

Hormonal treatment (CHC, transdermal estrogen, levonorgestrel intrauterine system or contraceptive implant – talk with a gynecologist)

Menstrual related migraine:

Traditional prophylactic treatments (Note: interactions, teratogen effects)

Maasumi K et al. Menstrual Migraine and Treatment Options: Review. *Headache*. 2017 Review Burch R. Headache 2020;60:200-216 Riktlinjer Svenska Huvudvärkssällskapet www.huvudvarkssallskapet.se



